# Deposit to earn rewards

Sign up and deposit to receive up to 10,055 USDT in bonuses. Exclusive for new users only.

# [ PDF Database Document ] - BTCC Cryptocurrency Exchange

Original:

https://www.btcc.com/en-US/academy/research-analysis/26-july-tapswap-code-secure-your-crypto-co de?utm\_source=GW\_SEO&utm\_medium=wppage105106&utm\_campaign=en-US

#### 26 July Tapswap Code | Secure Your Crypto Code

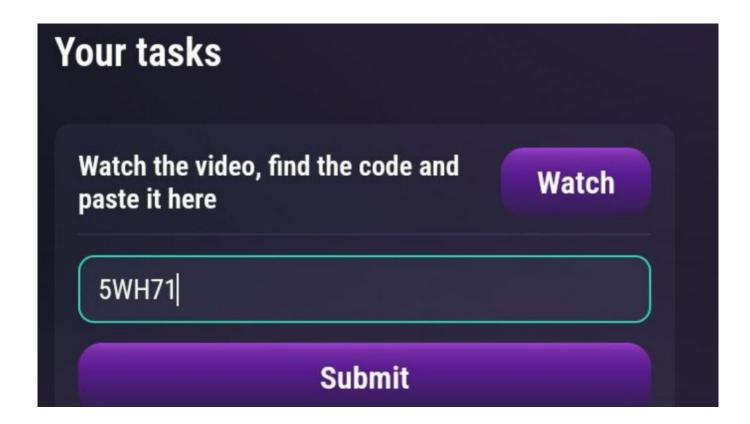
Secure Your Crypto Tapswap Code: More people are using cryptocurrencies. It has a large number of investors. But security continues to be a big concern. One way to protect your <u>cryptocurrency</u> is to use <u>Tapswap Code</u>. This article will explain what Tapswap Code is and how it can safeguard your <u>cryptocurrency</u>.

Tapswap provides codes on a daily basis. As a result, users will receive a code every day to accrue points, which resemble coins. Once these currencies are listed on an online cryptocurrency wallet, they can be traded. Active individuals can also receive jobs, missions, and codes from other crypto mining groups on Telegram. This also applies to Tapswap's unique code. You must be a current user in order to take use of this code.

To uncover amazing surprises, don't forget to use the Tapswap All Codes 25 July in the game!

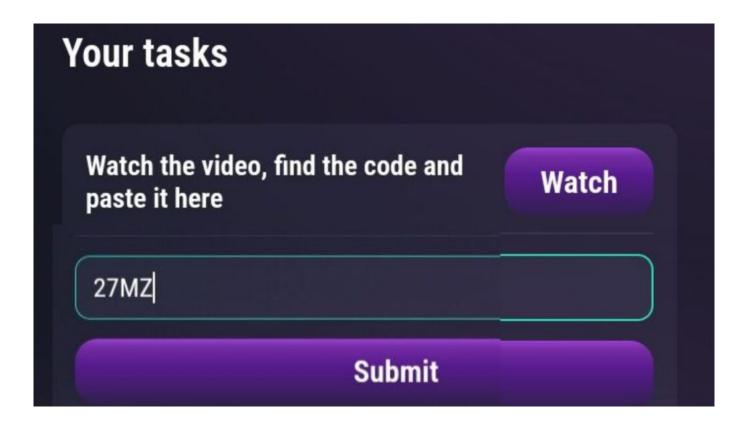
GET 10 USDT WELCOME BONUS

Tapswap All Codes 25 July, 2024



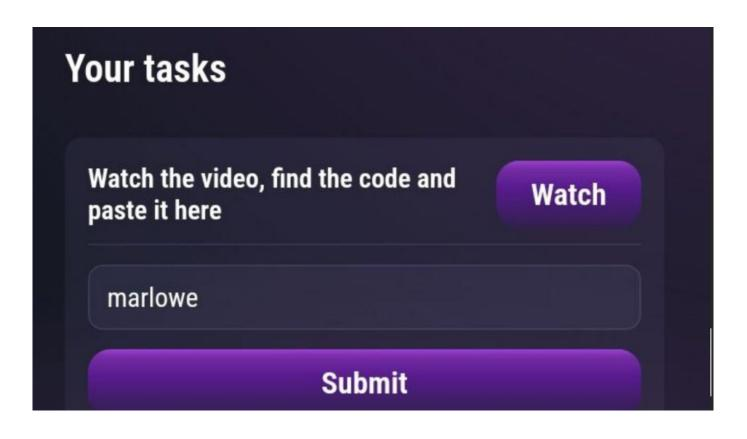
Video Title: Secure Your Crypto: The Role of Public and Private Keys

47th Code : 5WH71



Top 10 Bitcoin Whales: The Biggest Bitcoin Holders Revealed! Part 2

 $48 th \ Code: 27 MZ$ 



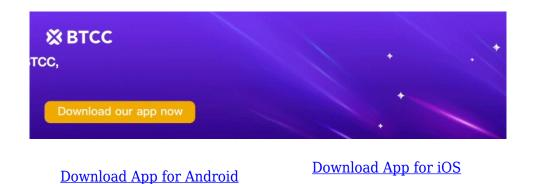
Video Title: How Blockchain ACTUALLY Work 49th Code : marlowe

If I Wanted to Become a Millionaire In 2024 - I'd Do This

 $50 th \ Code: function$ 

Secure Your Crypto: CEX vs Self-Custodial Wallets

51st Code : 1T89G



## How Does Tapswap Code Work?

For Tapswap Code to work, you need to create a unique code. Use this code to access your cryptocurrency wallet. Without this code, no one can access your funds. The simple procedures are as follows:

- Set up: Setting up a Tapswap Code is the initial stage. This necessitates writing unique code.
- Wallet Link: Afterwards, add this code to your electronic wallet.
- **Use Code for Transactions:** Every time a transaction is completed, the Tapswap Code needs to be entered.

[TRADE\_PLUGIN]BTCUSDT,ETHUSDT[/TRADE\_PLUGIN]

### How to Secure Your Crypto with Tapswap Code?

To utilise Tapswap Code to protect your cryptocurrency, follow these simple steps:

- Download the Tapswap App: To begin, download the Tapswap app from a reputable website.
- Create an Account: Open the app, then sign up. Verify the security of your password.
- Make Your Own Tapswap Code: Please follow the instructions to make your own Tapswap

Code.

- Link to Wallet: Attach your Tapswap code to your cryptocurrency wallet.
- Start Here: Moving forward, use this code for any bitcoin transactions.