

[PDF Database Document] - BTCC Cryptocurrency Exchange

Original:

https://www.btcc.com/en-US/academy/research-analysis/aptos-price-prediction-is-apt-token-a-good-in vestment

Aptos (APT) Price Prediction 2023, 2025, 2030: Is Aptos a Good Investment?

Does it interest you to know the Aptos crypto price prediction? For most people, the answer is yes! So, without further ado, in this article we'll dive into the latest Aptos price prediction for 2023, 2025 and 2030, and its potential prospects as a long-term investment.

Trade on BTCC with 10 FREE USDT.

<u>Signup</u> today to redeem your bonus.

0.055 USDT DEPOSIT BONUS

Before getting deeper into the Aptos (<u>APT</u>) price prediction and discussing numbers that might get you bored for no reason at all, let's have a look at the basic introduction of this currency.

[TRADE_PLUGIN]APTUSDT,BTCUSDT[/TRADE_PLUGIN]

Aptos (APT) Overview

 Opponenting
 April

 Bala
 F

 Bala
 F

 Proc
 F

 Proc
 COL


 Proc
 COL

 Description
 SUBSEC

 Description
 SUBSEC

<u>GET 10 USDT WELCOME BONUS</u>

<u>GET 10,055 USDT DEPOSIT BONUS</u>



Download App for Android

Download App for iOS

What is Aptos?

Launched by ex-Meta employees, Aptos is a brand-new Layer 1 blockchain with market-leading performance, scalability, and security.

Aptos achieves high throughput and low latency through its parallel and modular transaction processing pipeline. With a TPS of 160,000, the usability of Aptos is not limited by low throughput.

Aptos attempts to deliver additional features and performance compared to existing blockchains.


One of the significant advantages of Aptos is its support for atomicity, allowing for complex transactions and instant upgrades through its on-chain change management protocols. Based on the Move coding language, the Aptos network offers fast and secure transaction execution.

Additionally, Aptos supports tokenized securities, including shares, bonds, and real estate, which increases the accessibility and liquidity of these assets. Aptos also allows for the efficient management of tokenized assets, such as the administration of voting rights, dividends, and other corporate actions.

Current Aptos Price

At the time of writing, Aptos is trading at \$7.43 with a market capitalization of \$1,552,541,211, ranking #33 amongst all cryptocurrencies by that metric. In the past 24 hours, the APT coin price has decreased by 3.15% with a trading volume of \$92,717,589.

Now let's move on to the APT coin price prediction for 2023 and beyond.



APT Price Prediction 2023, 2025, 2030


Below pulls together our APT price prediction for 2023, 2025 and 2030, ensuring you have a rough idea of the coin's future value potential:

YEAR 2023 2025 2026 MAXIMUM 1 \$10.71 \$24.03 MINIMUM PRICE \$9.26 \$20.10 \$51.49

Aptos Price Prediction 2023

If the platform welcomes a thriving userbase and a spike in the rate of adoptions and collaborations, Aptos might see impressive growth throughout 2023.

As per our Aptos price prediction 2023, Aptos coin is expected to reach a possible high of \$10.71 by the end of 2023. On the flip side, if the project fails to commit to its expectations, the price might slip down to \$9.26, with an average price of \$9.49.



Download App for Android

Aptos Price Prediction 2025

Aptos looks well-positioned to reach its full potential in the coming years. If Aptos manages to attract investors and whalestats with its developmental and community-building initiatives, Aptos price might experience a significant increase in 2025.

Based on our Aptos price prediction 2025, Aptos should be worth at least \$20.10 in 2025, and the maximum price could be \$24.03.

Aptos Price Prediction 2030

The Aptos ecosystem is actively growing with new users and will remain viable in the long term. Our Aptos price prediction 2030 forecasts that Aptos is expected to trade between \$51.48 and \$55.92 in 2030.

However, please know the forecast figures are generated using our price prediction tool and in that matter, not a guarantee, that the actual price action will follow what we mentioned. Forecasts are not immune to changing circumstances and will be updated with new developments. Always do your own research and evaluate all necessary factors before making any investment.



Download App for Android

Download App for iOS

Can Aptos Beat Solana?

Solana is a high-performance blockchain platform designed for building decentralized applications (dApps) and is known for its fast transaction processing times, low fees, and high scalability.

Aptos, on the other hand, is a decentralized P2P lending and borrowing platform that allows users to access liquidity and earn interest on their assets. It has its own unique features and use cases that set it apart from other cryptocurrencies.

Note that Aptos (APT) and Solana (SOL) are different cryptocurrencies with distinct features and use cases. Here are some of the main differences between the two:

1. Use Case: Aptos is a decentralized P2P lending and borrowing platform that enables users to access liquidity and earn interest on their assets. In contrast, Solana is a high-performance blockchain platform designed for building decentralized applications (dApps).

2. Technology: Solana uses a unique consensus mechanism called Proof of History (PoH). While Aptos uses the Ethereum blockchain as its underlying technology and leverages smart contracts for executing lending and borrowing transactions.

3. Market Capitalization: Solana has a significantly higher market capitalization than Aptos, making it one of the most valuable cryptocurrencies in the market.

The following mentioned are some potential advantages of Aptos over Solana:

- Aptos is specifically designed for P2P lending and borrowing, which is a significant use case in the decentralized finance (DeFi) space.
- Aptos is built on the Ethereum blockchain, which is the most widely used blockchain platform for DeFi applications. This means that Aptos can benefit from the existing Ethereum developer community, tools, and infrastructure.
- While Solana is known for its low transaction fees, Aptos has the potential to offer even lower fees for P2P lending and borrowing transactions due to its use of the Ethereum network.

However, it's challenging to say with certainty whether Aptos can beat Solana or not. Still, both have their own unique features and use cases, and it's possible for both to coexist and succeed in their respective niches.

Final Thoughts

Aptos is a promising blockchain network with advanced capabilities, making it an excellent choice for developers and users alike. Aptos's Facebook lineage makes it strong in Marketing but the

blockchain is far more centralized than many other blockchains.

Considering these factors, Aptos does seem like a potentially great investment, especially in the short run, due to its unique architecture and its proven success on its testnet. Furthermore, the solid reputation of the Aptos development team certainly does lend credibility to the project. Ultimately, it appears to be a solid investment to consider adding to your crypto portfolio. Get started trading <u>APT</u> by <u>signing up</u> for a BTCC account today.



FAQs

Can Aptos reach \$1000?

To reach \$1000, Aptos will need to rise 134x from current levels. At 1000 dollars, Aptos will reach a market cap of \$210 billion, which looks unrealistic and far-fetched. Therefore, our prediction model sees no possibility for Aptos to reach \$1000 in the future. While the Aptos (APT) price may experience some upward movement, reaching such a significant milestone is unlikely based on the available data and market conditions.

Is Aptos coin a good investment?

Aptos price prediction based on algorithm shows it will be a good investment for the future, but the digital coin price always has huge volatility. This volatility of the market may necessarily reflect in the price of Aptos. The above predictions are for informational purposes; it is always better to do your own research and take proper financial advice before investing.

What is the prediction for Aptos in 2023?

According to our Aptos price prediction 2023, the maximum Aptos price for 2023 is expected to be \$10.71 and the minimum price could be \$9.26.

Should you buy Aptos?

Aptos appears to be one of the most reliable cryptocurrency projects in 2023. If you are considering investing in Aptos, we recommend that you always do your own research and evaluate all necessary factors before opening a trade.

How high can Aptos go?

The average price of Aptos might go to \$9.49 by the end of this year. If we estimate the five-year plan, it is estimated that the Aptos crypto will reach \$43.29 in 2028.

How much will Aptos crypto be in 2030?

Our Aptos price prediction 2030 forecasts that at the very highest, Aptos price may reach \$55.92 by 2030. The minimum price could be \$51.48.

Where Can I Buy Aptos (APT)?

Notable options for purchasing Aptos include Binance, BTCC and Coinbase. Among these, <u>BTCC</u> is one of the best exchanges as it witnesses a large trading volume of APT. Compared to <u>Binance</u>, BTCC has no regulatory concerns and is available in U.S., Canada and many other countries in Europe. Furthermore, <u>BTCC exchange</u> is highly recommended due to its favourable attributes such as extremely low fees, user-friendly interface, excellent customer support, and robust security measures with no reported hacks or security breaches to date.

In order to trade <u>APT/USDT</u> on <u>BTCC</u>, you need to first <u>register</u> an account. And you need to have some USDT in your crypto wallet, or you can directly <u>buy</u> it on BTCC. Once you have USDT, you can trade <u>APTUSDT Perpetual Contracts</u> on BTCC with a leverage up to 50x. The transaction is safe, cheap, and fast with VERY easy steps.



What are BTCC's specs?

Sometimes, users feel more comfortable working with an exchange if they know that the exchange has a footprint in the industry. With 12 years of stable and secure operating history, <u>BTCC</u> is one of the <u>top cryptocurrency derivatives exchanges</u> in CoinMarketCap, which boasts a wide selection of 60+ cryptocurrencies and millions of registered users, offering services in 100+ countries.

<u>BTCC</u> charges 0.06% for both takers and makers, which are way below the industry average. According to the largest and most recent empirical study on crypto exchange trading fees, the average spot trading taker fee is 0.2294% and the maker fee is 0.1854%.

immediately even when the crypto markets experience a sharp rise or plunge.

Apart from crypto trading, BTCC also supports tokenized futures service, allowing users to trade <u>stocks</u> and commodities futures (<u>Gold/Silver</u>) with USDT as the margin. The maximum leverage is up to 100x.

Trading on BTCC begins with <u>registration</u> and log in, which only takes 30 seconds. New customers can now sign up <u>here</u> to get a welcome bonus of 10 USDT, and complete the KYC verification to access all BTCC's features and <u>BTCC bonus</u>. Once verified, you can start <u>trading APT</u> now.

BTCC Starter Rewards

БЕТ +10,055 USDT Rewa

Get Up to 10,055 USDT When You Register, Deposit and Trade!

Recommended for you:

XRP Price Prediction \$500: Can XRP Reach \$500 Dollars?

Gold Price Predictions for Next 5 Years

Silver Price Predictions for Next 5 Years

Will Pi Network Ever Launch? What Stage is Pi Network Now?

Is Pi Network Legit Or Scam: Pi Cryptocurrency Real or Fake?

Pi Coin Price Prediction: Will Pi Ever Be Worth Money?

Top 10 XRP Rich List: Who Are the Biggest XRP Holders?

Will Shiba Inu Reach 1 Cent?

Luna Classic Price Prediction: Will Luna Classic Reach \$1?

Litecoin (LTC) Price Prediction 2023, 2025, 2030

Cardano (ADA) Price Prediction 2023, 2025, 2030

Will Cardano Reach \$100?

Pepe Price Prediction 2023, 2025, 2030

Ethereum Price Prediction 2023, 2025, 2030

HBAR Price Prediction 2025, 2030

Stellar Lumens (XLM) Price Prediction 2023, 2025, 2030

Polygon (MATIC) Price Prediction 2023, 2025, 2030

Pikamoon Price Prediction 2023, 2025, 2030

PulseX Price Prediction 2023, 2025, 2030: Can PulseX Reach \$1?

Lucid Stock Price Prediction 2023, 2025, 2030

Gala (GALA) Price Prediction 2023, 2025, 2030

Polkadot (DOT) Price Prediction 2023, 2025, 2030

Can Solana Reach \$1,000? Solana Price Prediction

Arbitrum (ARB) Price Prediction 2023, 2025, 2030

Bitcoin (BTC) Price Prediction 2023, 2024, 2025, 2030

- Bitcoin Cash (BCH) Price Prediction 2023, 2025 and 2030
- Pulsechain (PLS) Price Prediction 2023, 2025, 2030
- JasmyCoin (JASMY) Price Prediction
- Big Eyes Coin Price Prediction 2023, 2025, 2030
- The Sandbox Price Prediction 2025, 2030
- VeChain (VET) Price Prediction 2023, 2025, 2030
- Dogecoin (DOGE) Price Prediction 2023, 2025, 2030