Deposit to earn rewards

Sign up and deposit to receive up to 10,055 USDT in bonuses. Exclusive for new users only.

Get it now

[PDF Database Document] - BTCC Cryptocurrency Exchange

Original:

https://www.btcc.com/en-US/academy/research-analysis/gala-gala-price-prediction-2023-2025-2030-is-gala-a-good-investment

Gala (GALA) Price Prediction 2024, 2025, 2030 — Will GALA Hit \$10?

This <u>price forecast</u> can be useful if you're interested in the Gala Price Prediction or researching the possibilities of <u>Gala Coin</u>. Our Gala price prediction is grounded in extensive technical research as well as the Gala Coin's historical performance. In this article, we shall attempt to evaluate the long-term prospects of the Gala.

Today, Gala Coin is among the market's most sought-after <u>cryptocurrency</u> initiatives. Gala Games, as evidenced by the project website, seeks to revolutionize the gaming business by restoring agency to its users. The Gala Games Network's Node Ecosystem is the backbone upon which everything else operates. The Gala Network relies on its users, who run nodes (part of the network) on their own computers.

On the Gala Gaming Network, the native token is called GALA. Gala Coin is a long-term investment due to the project's real-world applications. Gala is expanding rapidly as a prominent Gaming and Metaverse project. We observed that the restricted supply of tokens and positive response from investors gave Gala Coin a high rating on CoinMarketCap.

[TRADE PLUGIN]GALAUSDT,GALAUSDT[/TRADE PLUGIN]


What Is Gala (GALA)?

Gala Games' utility token, GALA, is the most important currency for transacting in-game and is used to pay for all kinds of in-game assets. The GALA coin is the primary currency of the Gala Games network and can be used by anybody with access to a Gala Node.

However, Gala participants will need a license to run a node on their own computers in order to earn awards and NFT. The only catch is that the price of this license is a whopping \$13,000 in ETH, BAT, or GALA. In addition, up to 50,000 nodes may participate.

Users on the website can play games from the Gala library. Unlike other stores, users here are not charged to play the games, and they are allowed to keep all of the in-game items.

[TRADE PLUGIN]GALAUSDT,GALAUSDT[/TRADE PLUGIN]



Download App for Android

Download App for iOS

Gala (GALA) Overview



Cryptocurrency	GALA		
Token	GALA		
Price	\$ 0.0392 \$\int 5.63\%		
Rank	77		
Market Cap	\$ 1.4B		
24H Trading Volume	\$ 475.9M		
All-time High	\$ 0.8319		
All-time Low	\$ 0.0001		
24 High	\$ 0.0406		
24 Low	\$ 0.0371		
Cycle High	\$ 0.0851 / 2024-03-10 16:05:00		
Cycle Low	\$ 0.0125 / 2023-10-19 02:45:00		
Update Time	2025-01-03 09:06:09		

[TRADE_PLUGIN]GALAUSDT,GALAUSDT[/TRADE_PLUGIN]

Gala (GALA) Price Performance

Price Change 1H Percent	0.85%
Price Change 1D Percent	5.63%
Price Change 7D Percent	7.80%

Price Change 30D Percent	-24.25%
Price Change 90D Percent	98.24%
Price Change 365D Percent	45.04%

[TRADE PLUGIN]GALAUSDT,GALAUSDT[/TRADE PLUGIN]



Download App for Android

Download App for iOS

Gala (GALA) Technical Analysis

Daily Simple Moving Average (SMA) & Daily Exponential Moving Average (EMA) Date Calculated:2025-01-02

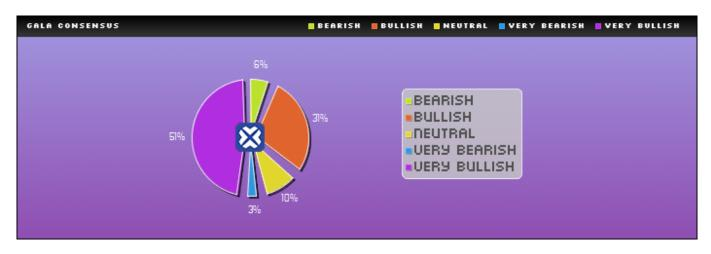
3_SMA	\$ 0.0353	3_EMA	\$ 0.0371
5_SMA	\$ 0.0355	5_EMA	\$ 0.0359
10_SMA	\$ 0.0364	10_EMA	\$ 0.0362
20_SMA	\$ 0.0396	20_EMA	\$ 0.0384
21_SMA	\$ 0.0401	21_EMA	\$ 0.0386
50_SMA	\$ 0.0405	50_EMA	\$ 0.0384
100_SMA	\$ 0.0311	100_EMA	\$ 0.0342
200_SMA	\$ 0.0263	200_EMA	\$ 0.0315

Weekly Simple Moving Average (SMA) & Weekly Exponential Moving Average (EMA) Date Calculated:2025-01-02

21_SMA_weekly \$ 0.0274	21_EMA_weekly \$ 0.0330
50_SMA_weekly \$ 0.0334	50_EMA_weekly \$ 0.0317

100_SMA_weekly \$ 0.0308	100_EMA_weekly \$ 0.0393
200_SMA_weekly \$ 0.0702	200_EMA_weekly \$ 0.0526

Gala (GALA) Consensus Ratings



Very bearish	Bearish	Neutral	Bullish	Very bullish
2	4	7	22	37



Download App for Android

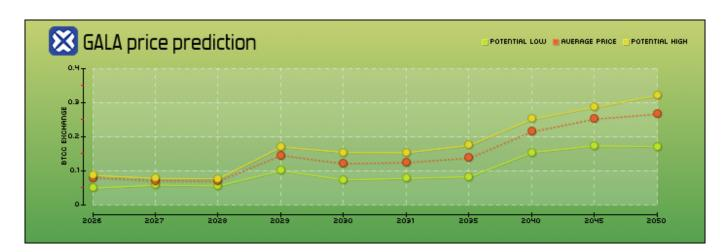
Download App for iOS

Gala (GALA) Price Prediction for Today, Tomorrow and Next Week



Date	Price Prediction	Change
01-03	\$ 0.0392	0.00%
01-06	\$ 0.0384	-1.95%
01-09	\$ 0.0380	-3.11%
01-12	\$ 0.0381	-2.76%
01-15	\$ 0.0377	-3.94%
01-18	\$ 0.0381	-2.74%

Gala (GALA) Price Prediction for 2025-2050



Year	Yearly Low	Yearly Average	Yearly High
2026	\$ 0.0495	\$ 0.0794	\$ 0.0866
2027	\$ 0.0580	\$ 0.0710	\$ 0.0779
2028	\$ 0.0561	\$ 0.0695	\$ 0.0770
2029	\$ 0.1007	\$ 0.1457	\$ 0.1701

2030	\$ 0.0735	\$ 0.1211	\$ 0.1540
2031	\$ 0.0780	\$ 0.1246	\$ 0.1531
2035	\$ 0.0825	\$ 0.1376	\$ 0.1750
2040	\$ 0.1541	\$ 0.2148	\$ 0.2519
2045	\$ 0.1733	\$ 0.2520	\$ 0.2866
2050	\$ 0.1710	\$ 0.2667	\$ 0.3214



Download App for Android

Download App for iOS

Gala (GALA) Price Prediction 2024

The entertainment-focused GalaChain has the potential to attract high-profile partnerships and adoptions, which in turn might sway wealthy investors. The GALA cryptocurrency price might reach \$0.0346 under these conditions.


The price could drop to \$0.0120, though, if the team can't think of exciting new collaborations and improvements. If all goes according to plan, its average trading price might hit \$0.0218 by year's end.

Year	Potential	Potential	Potential
rear	Low	Average	High
2024	\$0.0120	\$0.0218	\$0.0346

Gala (GALA) Price Prediction 2025

As the GalaChain continues to evolve and new in-game features are released, players will have full influence over the game. In addition, the high-quality experience may accelerate the price to \$0.074.

The flip side is that its Gala coin price could drop to \$0.027 due to things like criticism and a negative feedback loop. Therefore, the price may settle around \$0.056 if selling and buying pressures were to reach a balance.



Download App for Android

Download App for iOS

Gala (GALA) Price Prediction 2026

Our experts project that the price of GALA cryptocurrency might be anywhere from \$0.052 to \$0.117 in 2026, with an average price of roughly \$0.077 per coin.

Gala (GALA) Price Prediction 2030

According to our analysts, the price of GALA cryptocurrency might range from \$0.052 to \$0.117 in 2026, with an average price of around \$0.077 per coin.



Download App for Android

Download App for iOS

Potential Highs and Lows of OG

	Min	Average	Max
1H	\$ 4.8900	\$ 4.9049	\$ 4.9395
1D	\$ 4.8445	\$ 4.9168	\$ 4.9807
7D	\$ 4.7021	\$ 4.8397	\$ 5.2859
30D	\$ 4.3546	\$ 5.1822	\$ 6.8750
90D	\$ 2.7821	\$ 5.8674	\$ 13.6038
365D	\$ 2.2218	\$ 4.5884	\$ 13.6038

Is GALA a Good Investment?

Gala could prove to be a worthwhile investment for a number of reasons. As a first point, the token is still in its infancy, therefore it has room to grow in value. Second, Gala is backed by a business with expertise in both the gaming and blockchain industries. This provides them with a distinct advantage when considering how to implement blockchain technology for enhanced productivity and convenience. Finally, Gala has an advantage over its rivals because it has established relationships with several well-known gaming companies. Last but not least, developments like the meteoric rise in recognition of NFTs and crypto-based games point to robust interest in this medium of exchange.

Moreover, the fact that there will only ever be 50 billion Gala tokens in circulation makes them a desirable investment, since their value can rise in tandem with rising demand. Currently, there are

over 1.3 million people playing Gala games, and that number is growing rapidly. The Gala team is constantly expanding and refining the Gala games ecosystem, which makes the Gala token look like a fantastic long-term investment opportunity.

[TRADE PLUGIN]GALAUSDT,GALAUSDT[/TRADE PLUGIN]



Download App for Android

<u>Download App for iOS</u>

Will GALA Price Go Up?

The year 2022 was not a good one for Gala token. In January 2022, its price was \$0.32, representing a decline of more than 87% in one year. However, three significant pumps occurred in 2023 as a result of favorable statements by Gala.

In addition, there is a chance that the economic climate may improve in the next months, which should give Gala a significant boost.

[TRADE PLUGIN]GALAUSDT,GALAUSDT[/TRADE PLUGIN]

Will GALA Hit \$10?

In 2021, GALA has achieved an ATH or All-Time High price of \$0.83. Gala's current price swings between \$0.04 and \$0.05, and its market capitalization is close to \$350 million. If Gala cost \$10, its market capitalization would be \$7.1 billion. In the next three years, the Play to earn market is anticipated to rise by a factor of 20.

By 2027-2030, the cost of a gala might range between \$6 and \$10. Gala can easily reach \$10 within the next four to five years, considering the tremendous growth of Play to earn games.

Another intriguing perspective on Play to earn games is to regard each gaming platform as a small nation, with purchases and sales within the game viewed as commerce within the game. In this context, Game Tokens like as Gala have a much brighter future than the majority of Meme and Alt Coins.

[TRADE PLUGIN]GALAUSDT,GALAUSDT[/TRADE PLUGIN]



Conclusions

High-quality games are plentiful in the ever-growing Gala environment. Tanks like the Spider and Town Star as well as the Legends Reborn are in this category. The Gala DAO voting mechanism evaluates all games that are added to the Gala portfolio. Gala has emphasized the importance of the distributed economics of blockchain gaming.

This report was compiled at a time when the value of Gala had dropped by about 85%. The worth of virtual objects and rewards has been drastically reduced as a result. Technical analysis of the cryptocurrency market suggests that Gala is poised to make significant gains during the next bull run. Attendance at this year's Gala is expected to break the previous peak set in 2010.

[TRADE PLUGIN]GALAUSDT,GALAUSDT[/TRADE PLUGIN]

Where to Trade Gala (GALA) Futures?

You can trade crypto futures on BTCC Now. Over 300 USDT-margined perpetual trading pairs are available for users to trade, including many popular altcoins and meme-coins.

Trade crypto futures Now

You can deposit and receive up to 10,055 USDT now when you sign up and verify your account on BTCC Every new user gets a **10** USDT coupon after completing their registration. You will also get

an additional **20 USDT** coupon on completing your KYC verification.

Check more details.

GET 10 USDT WELCOME BONUS



Download App for Android

Download App for iOS

About BTCC

BTCC is a leading cryptocurrency trading platform that is distinguished by its ability to balance the simplicity of use with advanced features. It provides a comprehensive educational program through the BTCC Academy, 24/7 customer support, and robust security to both novices and experts. BTCC is a top choice for digital asset investors due to its emphasis on user contentment, which fosters a secure and informed trading environment across a variety of cryptocurrencies.

BTCC is one of the few exchanges in the market that offers high-leverage options for investors and concentrates extensively on futures trading. Users have access to more than 300 USDT-margined perpetual trading pairs, which encompass numerous prominent altcoins and meme-coins. Additionally, the platform has recently implemented spot trading to facilitate novice users who may not be acquainted with futures trading.

- **Established Reputation:** BTCC is one of the oldest and most well-known cryptocurrency exchanges, having been operational since 2011. Its history in the market enhances its credibility and trustworthiness.
- A Diverse Selection of Cryptocurrencies: BTCC allows customers to access and exchange a wide range of digital assets.
- Margin and Futures Trading: BTCC provides margin and futures trading options, allowing

customers to expand their trading holdings and potentially increase their profits.

- **Proficient Trading Instruments:** such as real-time market data, trading charts, and technical analysis indicators. These tools can help users make informed trading decisions.
- **Security Measures:** BTCC values security and uses a variety of safeguards to secure customer payments and information. This includes two-factor authentication (2FA) and cold storage of cryptocurrency assets.

BTCC Guide:

- How to Trade Crypto Futures Contracts on BTCC
- BTCC Guide-How to Deposit Crypto on BTCC?
- What is Crypto Futures Trading Beginner's Guide
- What is Leverage in Cryptocurrency? How Can I Trade at 100X Leverage?
- BTCC Review 2024: Best Crypto Futures Exchange

Crypto Buying Guides:

- How To Buy Bitcoin (BTC)
- How To Buy Picoin
- How To Buy Ethereum (ETH)
- How To Buy Dogecoin (DOGE)
- How To Buy Pepe Coin (PEPE)
- How To Buy Ripple (XRP)

Crypto Prediction:

- Ethereum (ETH) Price Prediction 2024, 2025, 2030 Will ETH Reach \$10,000?
- Ethereum Price Prediction 2024, 2025, 2030: How High Can ETH Go in 2024?
- Bitcoin (BTC) Price Prediction 2024, 2025, 2030 Is BTC a Good Investment?
- Ripple (XRP) Price Prediction 2024, 2025, 2030 Will XRP Reach \$1 After SEC Lawsuit?
- Pi Coin Price Prediction 2024,2025,2030 Is Pi Coin a Good Buy?
- Pepe (PEPE) Price Prediction 2024, 2025, 2030 Will PEPE Reach \$1