Deposit to earn rewards

Sign up and deposit to receive up to 10,055 USDT in bonuses. Exclusive for new users only.

Get it now

[PDF Database Document] - BTCC Cryptocurrency Exchange

Original:

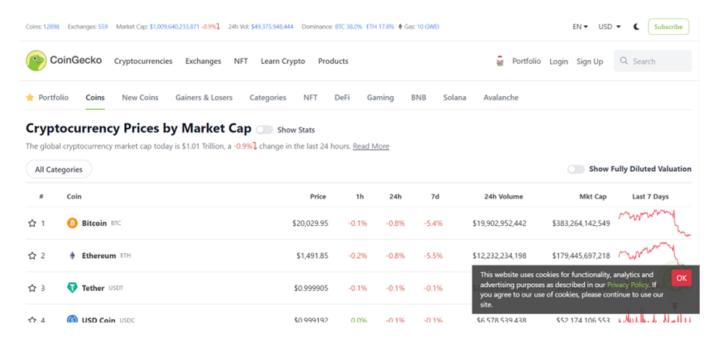
 $\underline{https://www.btcc.com/en-US/academy/research-analysis/how-to-buy-xen-crypto-step-by-step-guide-for-beginners}\\$

How to Buy XEN Crypto? | Step-by-Step Guide for Beginners

These are the easy measures to take if you want to buy any <u>XEN</u> Crypto. While it may be more difficult to acquire a <u>cryptocurrency</u> that is not listed on a major exchange, this does not exclude their purchase via decentralized markets (DEX).

To BUY some XEN, just do as follows:

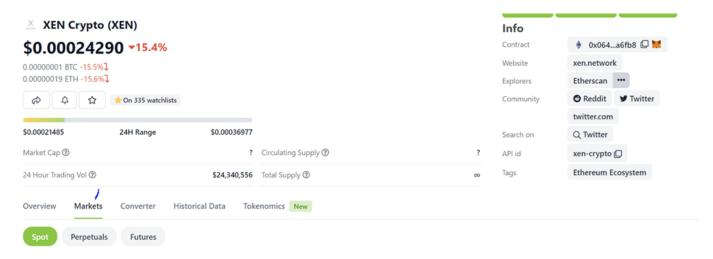
1. Visit Coingecko to research where to buy XEN Crypto and which cryptos may be used to purchase XEN



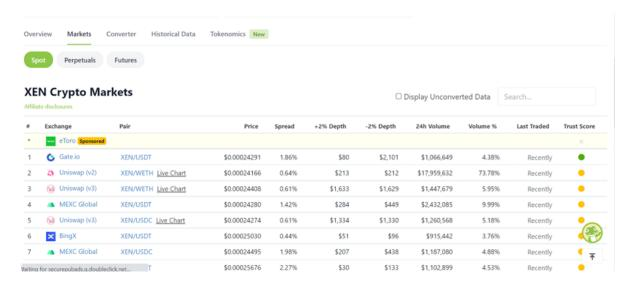
Coingecko offers a selection of market pairs, or places to purchase various cryptocurrencies.

2. Type XEN Crypto into the search bar on the upper right of Coingecko

3. Navigate to the markets sub-tab on the XEN Crypto coin page



4. Select a suitable exchange to buy XEN Crypto on the markets page



5. Register an account on the choosen exchange

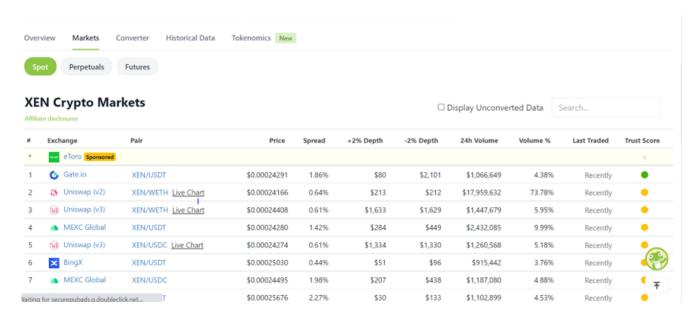
It's important to do your homework before opening an account on any of the markets tab's exchanges because each one has its own unique level of security and liquidity.

6. Buy XEN Crypto

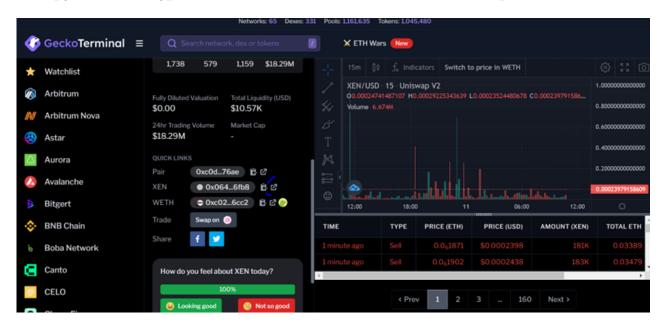
You must fund your exchange account with fiat currency, such as US dollars or another fiat currency supported by the exchange you select. Click the "Ask" button below if you have any questions or need clarification on how to buy XEN Crypto on your preferred exchange.

To buy XEN Crypto on Uniswap, skip to the last section under "Note:- Some coins are listed on DEX such as Uniswap," as XEN Crypto is listed on Uniswap.

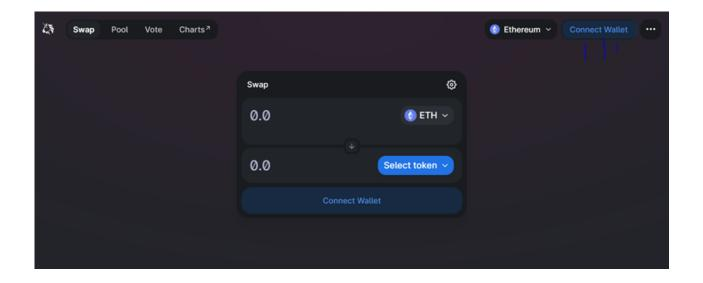
7. Select a Uniswap live Chart from the list of links on the markets page



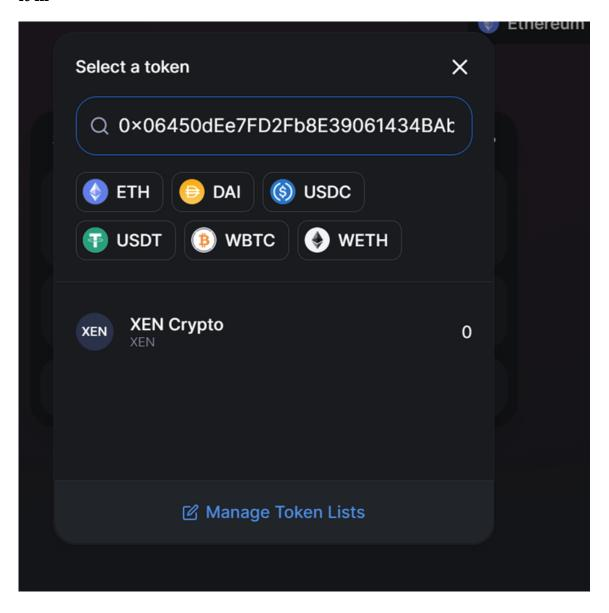
8. Copy the XEN Crypto contract address from the Geckoteminal pool website



- 9. Click swap on the Geckoterminal pool
- 10.link your wallet on the uniswap page.



11.After you have the contract address copied from Step 8, go to the Import tab and paste it in



12.To buy XEN Crypto, enter the amount you wish to spend, and then click the swap button